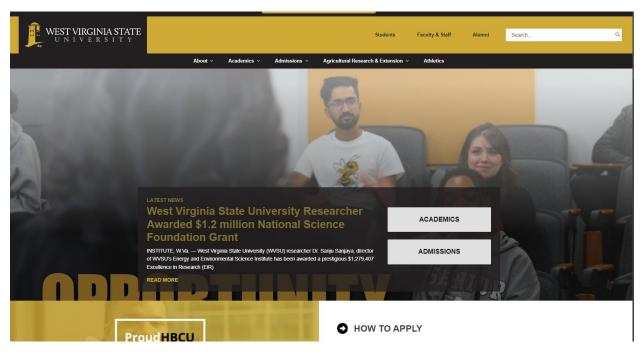


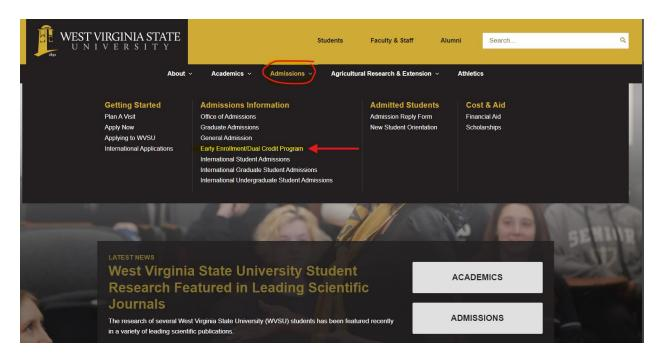
## **Early Enrollment**

## Step by Step Guide – EE Application

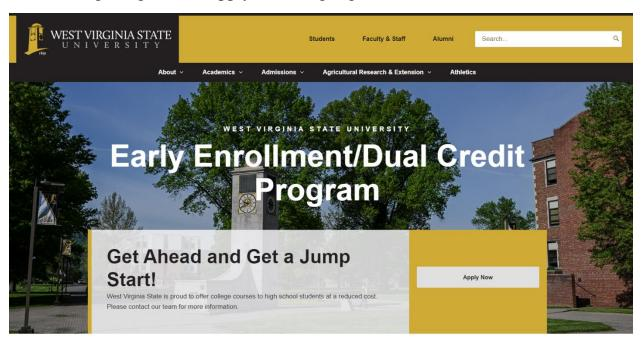
To begin, you must access the WVSU website on your internet browser, www.wvstateu.edu




Then you need to click on admissions hit the Early Enrollment text. (highlighted below)



Then you will be directed to the early enrollment webpage. Once on this page, you will hit the getting started Apply Now (highlighted below)








Here you will find the requirements you need to apply and the forms that you need to complete. These are the Permission form and the FERPA form. A parent and a school designee (counselor, assistant principal, principal, or teacher) signature is required on the permission slip. For homeschool students, this is often your parent's signature. These items are highlighted below.

These two forms are required to complete your application. Please right click and Save Image As to save the images.



You will need the following information to complete the application and forms:

- o First, middle, and last name.
- o Date of birth
- o Student's Social Security # (this is a locked form and your information will not be shared)
- o Phone number
- o Email address (one the you actually check, it can be the student's or parent/guardian's email. This is where all your initial communication will be sent).
- o School graduation date (ie. 6/2028)

You will then be directed to our application.

Date of Birth \*

(Omit Dashes)

Citizenship

Social Security Number (SSN) \*

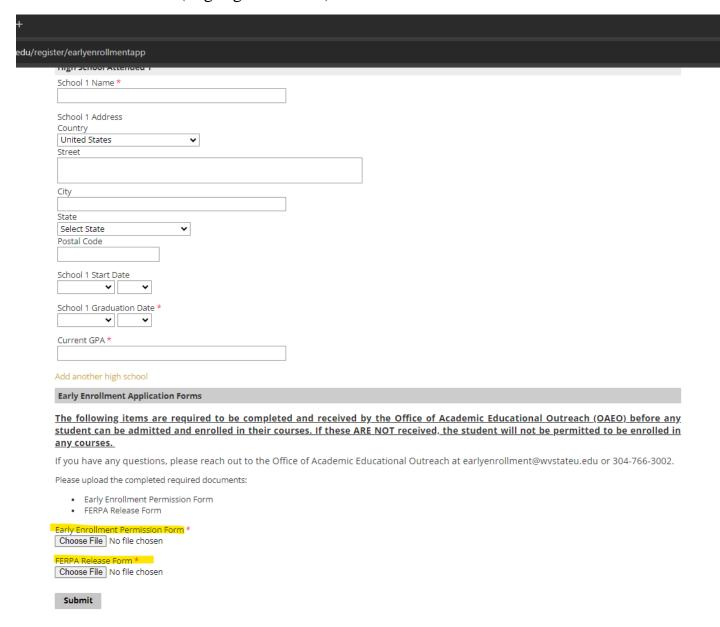
**Biographical Information** 

**EARLY ENROLLMENT APPLICATION** 

## Applicant Information First Name \* Middle Name Student Address \* Country United States Street City State Select State Select State Postal Code Phone Number \* Email Address \*

IS REQUIRED TO COMPLETE YOUR APPLICATION.

Once you have completed the app, at the bottom of the app are the submission for the two forms. Please make sure to have them e-mailed to yourself or a photo to upload. After you have the two forms completed, please scroll down to the apply area right below the two forms. (Highlighted below)



Once you have uploaded the two forms to your app, please hit submit. Once you have submitted your application, we will begin processing you. You do not need to do anything further. We will send you an e-mail once you are processed with your A# and WVSU email. This information is crucial for you to use. This email containing this information sometimes goes to the spam folder, so please check all inbox locations. Once you have received this information, we can enroll you in your courses and the online early enrollment courses as well.

Please check with your counselor to get the Microsoft forms link for our ONLINE course registration.

We look forward to working with you and we welcome you to the Yellow Jacket family!